# CTQLIGHTING

# ARTES 1200 PENDANT

### FINISH

bronze with satin brass details and honed alabaster satin brass with honed alabaster

### DIMENSIONS (body of fixture)

1190 x 45 x 90 mm (w x d x h)

## WEIGHT

10kg (22lbs) please ensure ceiling structure is strong enough to support the weight of the light

## OVERALL DROP

minimum 135 mm maximum on request 6115 mm supplied with 1000 mm drop rod

### ILLUMINATION

220-240v - integrated LED - 32w - 2700k 110-130v - integrated LED - 32w - 2700k LED driver integrated in the body of the light

### DIMMING

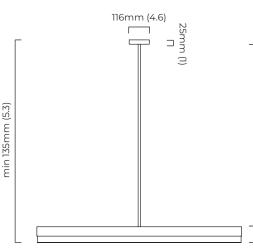
trailing dimmable / phase cut (rotary dimmer) - standard DALI option available (220-240v only) 0/1-10v (220-240v or 110-130v) - on request

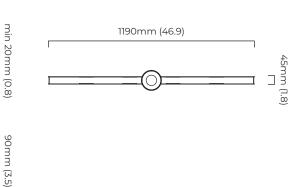
### CEILING ROSE / PLATE

round ceiling rose - ø 116 x 25 mm (dia x h)

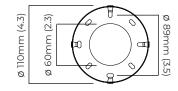
#### CERTIFICATION







mounting plate dimensions



#### \*Diagrams are not to scale.

SKU NUMBER	FINISH DESCRIPTION	VOLTAGE
ARTPE1BZHA-240	bronze with satin brass details and honed alabaster	220 - 240V
ARTPEISBHA-240	satin brass with honed alabaster	220 - 240V
ARTPE1BZHA-110	bronze with satin brass details and honed alabaster	110 - 130V
ARTPEISBHA-110	satin brass with honed alabaster	110 - 130V

# CTQLIGHTING

# ARTES 1200 PENDANT - DALI-A

ø 89mm (3.5)

### FINISH

bronze with satin brass details and honed alabaster satin brass with honed alabaster

### DIMENSIONS (body of fixture)

1190 x 45 x 90 mm (w x d x h)

## WEIGHT

10kg (22lbs) please ensure ceiling structure is strong enough to support the weight of the light

### OVERALL DROP

minimum 135 mm maximum on request 6115 mm supplied with 1000 mm drop rod

### ILLUMINATION

220-240v - integrated LED - 32w - 2700k DALI LED driver integrated in the body of the light

# DIMMING

DALI compatible

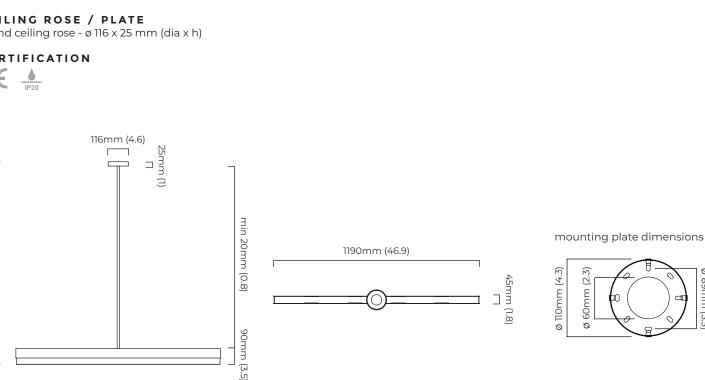
### CEILING ROSE / PLATE

round ceiling rose - ø 116 x 25 mm (dia x h)

### CERTIFICATION



min 135mm (5.3)



\*Diagrams are not to scale.

SKU NUMBER	FINISH DESCRIPTION	TYPE OF DALI	VOLTAGE
ARTPE1BZHA-DALIA-240	bronze with satin brass details and honed alabaster	DALI A included - For lights that do not require aesthetic alterations. Dali can be fitted in the body of the light	220 - 240V
ARTPEISBHA-DALIA-240	satin brass with honed alabaster	DALI A included - For lights that do not require aesthetic alterations. Dali can be fitted in the body of the light	220 - 240V