# CTOLIGHTING

# **ANVERS PENDANT MEDIUM**

### FINISH

bronze finish with alabaster satin brass finish with alabaster

### **DIMENSIONS** (body of fixture)

ø 335 x 48 mm (dia x h)

### WEIGHT

9kg (19.8lbs)

please ensure ceiling structure is strong enough to support the weight of the light

# OVERALL DROP

minimum 103 mm maximum on request 6083 mm supplied with 1000 mm drop rod

### ILLUMINATION

220-240v - integrated LED - 17w -3000K (modified to 2700k) 110-130v - integrated LED - 17w -3000K (modified to 2700k)LED driver to be installed in the ceiling rose drivers must be installed up to 20 meters from the body of the light

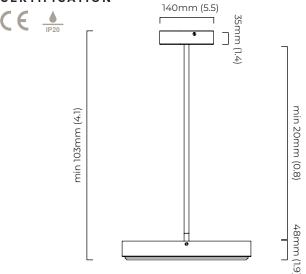
### DIMMING

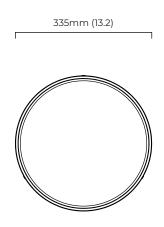
trailing dimmable / phase cut (rotary dimmer) - standard DALI option available (220-240v only) 0/1-10v (220-240v) - on request

# CEILING ROSE / PLATE

round ceiling rose - ø 140 X 35 mm (dia x h)

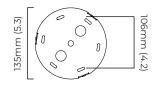
# CERTIFICATION







mounting plate dimensions



<sup>\*</sup>Diagrams are not to scale.

SKU NUMBER	FINISH DESCRIPTION	VOLTAGE
ANVPEMBZHA-240	bronze finish with alabaster	220 - 240V
ANVPEMSBHA-240	satin brass finish with alabaster	220 - 240V
ANVPEMBZHA-110	bronze finish with alabaster	110 - 130V
ANVPEMSBHA-110	satin brass finish with alabaster	110 - 130V

# CTOLIGHTING

# ANVERS PENDANT MEDIUM - DALI-A

#### FINISH

bronze finish with alabaster satin brass finish with alabaster

# **DIMENSIONS** (body of fixture)

ø 335 x 48 mm (dia x h)

#### WEIGHT

9kg (19.8lbs)

please ensure ceiling structure is strong enough to support the weight of the light

### **OVERALL DROP**

minimum 103 mm maximum on request 6083 mm supplied with 1000 mm drop rod

### ILLUMINATION

220-240v - integrated LED - 17w -3000K (modified to 2700k) DALI LED driver to be installed in the ceiling rose drivers must be installed up to 20 meters from the body of the light

### DIMMING

DALI compatible

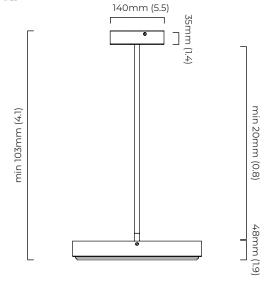
# CEILING ROSE / PLATE

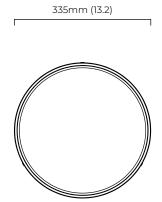
round ceiling rose - ø 140 X 35 mm (dia x h)

# CERTIFICATION



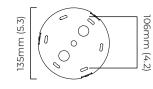








mounting plate dimensions



<sup>\*</sup>Diagrams are not to scale.

SKU NUMBER	FINISH DESCRIPTION	TYPE OF DALI	VOLTAGE
ANVPEMBZHA-DALIA-240	bronze finish with alabaster	DALI A included - For lights that do not require aesthetic alterations. Dali can be fitted on existent ceiling/wall rose	220 - 240V
ANVPEMSBHA-DALIA-240	satin brass finish with alabaster	DALI A included - For lights that do not require aesthetic alterations. Dali can be fitted on existent ceiling/wall rose	220 - 240V