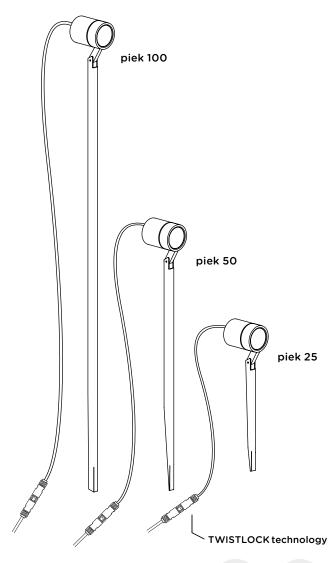
# **IP44.** DE outside lighting<sup>®</sup>

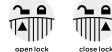
# piek connect

# instructions for use

# For unpaved beds and greens

- 1. Stick ground spike in the ground.
- 2. Provide the electrical connection between connect plug and connect socket aboveground.
- 3. The TWISTLOCK technology components snap together noticeably and audibly when connected with firm pressure (symbol >arrow( on >close lock() - see figure.
- 4. Simply turn to release the TWISTLOCK technology components again (symbol >arrow( on >open lock() - see figure.
- 5. Optionally fix mains cable in the ground spike.
- 6. The connect socket signals the movability of the luminaire. Please note, that a fixed installation and/or a connection with an earth-joint is only permitted in combination with the underground connection kit.
- 7. For further installation, please consider the instructions or use for IP44.de connect.



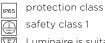


#### light technology:

230V Power LED / 2700K system performance: 6 W/220 lm A+ EEC

# technical information:

operating voltage 230V / 50Hz supply cable H05RN-F 3G0,75



safety class 1

Luminaire is suitable for mounting on normal inflammable fixing surfaces.

conformity mark  $|\langle \epsilon|$ 

#### maintenance:

Disconnect the electrical installation.

This luminaire contains built-in LED lamps. The LED lamps can be replaced by IP44.de in case of a failure of the LED. In this case, please get in touch with your retailer.

#### dimmina:

The luminaire can be dimmed with an approved leading-or trailing edge dimmer. Please contact IP44.de service center for a list of approved dimmers.

#### care:

Regularly clean luminaire from dirt and deposits. Do not use a high pressure cleaner for cleaning. Please note care instructions at www.IP44.de.

# safety:

We point out that the electric connection of light fixtures has to be done by a certified installer. We assume no accountability for damages which are a result of non-appropriate mounting or application of the luminaire. Modifications on the luminaire will result in loss of warranty.

# assembly instruction:

The luminaire may not come into contact with highly acidic or alkaline soils, or with other aggressive substances, chemicals or fertilizers.